ETF Industry Perspectives Q3 2023

A summer Iull, punctuated by hints of risk-off sentiment

Contributors



Samuel Martinez, CFA
Head of Index Fixed
Income Product



Cassandre Juste Head of Index Equity Product



David Sharp Senior ETF Capital Markets Specialist

Highlights of the quarter

ETF industry assets and cash flow

ETF industry assets fell 2.2% in the third quarter to \$7.2 trillion as inflows of \$111 billion were offset by market depreciation of \$274 billion, amid a growing sense that even as the Federal Reserve slows its nearly two-year campaign of raising interest rates, investors expect borrowing costs to remain elevated for an extended period. Equity returns were mixed across each sector, with utilities weighing on returns the most, while rises in long-term yields continued to weigh on fixed income prices.

ETF industry trends and developments

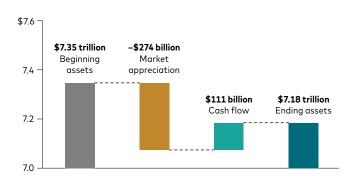
Ongoing concerns that the U.S. economy might be heading into recession in the coming months put a slight damper on the powerful ETF flows engine of recent years. While S&P 500 strategies continued to generate interest, investors also looked for ways to potentially protect returns given the backdrop of an uncertain economic outlook. They explored alternatives to market-cap-weighted strategies, as well as nontraditional equity ETFs. Still, advisors should carefully consider the specific risks that accompany such approaches.

ETF industry assets and cash flow

Equity flows stay in the lead

ETF flows continued to revert to their historical mean, with equities again leading cash flows as they have for much of the 30-year history of ETFs. Equity ETFs attracted \$79.8 billion in the third quarter despite domestic equities falling 3.3%. The flows appear to reflect investors possibly chasing strong equity performance year-to-date, as large-capitalization technology stocks rebound from 2022. Fixed income ETFs gathered \$34 billion, a respectable haul compared with other quarters. But continued focus on keeping inflationary pressure at bay and the possibility of a recession likely impeded inflows. Moreover, broad fixed income prices retreated slightly. Overall, ETF assets fell 2.2% to about \$7.2 trillion in the quarter, as inflows into equity ETFs offset stock and bond market declines.

Q3 2023 change in ETF industry assets

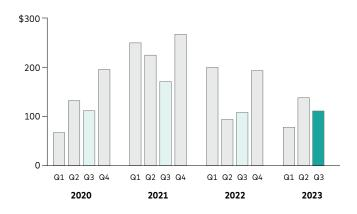


Sources: Vanguard, based on data from Morningstar, Inc., for the quarter ended September 30, 2023.

Active ETF buzz continues

Actively managed ETFs are growing despite holding only 6.2% of industry ETF assets at guarter-end. But their success is manifesting itself disproportionately. Year to date, active ETFs have seen flows of \$79 billion, but 37% of the flows have been into just 10 of 1,215 active ETFs in the marketplace. So while active ETFs continue to take hold, the strategy and manager are still paramount to an ETF's success.1

Quarterly industry cash flow (\$B)



Note: Data based on U.S.-listed issues only, not including ETNs. Sources: Vanguard, based on data from Morningstar, Inc., as of September 30, 2023.

Third-quarter flows totaled \$111 billion, which were about 20% lower than the \$138 billion total gathered in the second quarter. Equities, again, were the main source of ETF inflows. More broadly, much of the equity inflows came from large-cap strategies, notably total-market strategies. Still, by quarter-end, U.S. and international equities lost value, reflecting in part a summer lull in markets that sapped liquidity as well as concerns about more rate hikes and the possibility of a recession. Although fixed income had billions of inflows in the third quarter, investors picked their spots, shedding high-yield corporate credit and gravitating to shorterduration credit but also doubling down on longterm Treasuries. The latter strategy reflects anticipation of an eventual economic slowdown while also trying to defy concerns about the Fed's rate strategy pushing yields higher.

¹ Morningstar, Inc., as of September 30, 2023.

Equity ETFs

Of the \$79.8 billion that flowed into equity ETFs in the third quarter, \$66.6 billion went into U.S. equities—in line with long-term cash flow trends. ETFs that directly track the Standard & Poor's 500 Index continued to lead equity flows, gathering \$57.7 billion year to date, or 30%, of net new equity ETF purchases in 2023.

Also, small- and mid-cap ETF inflows were strong, a possible reflection of investors seeking to offset a growing concentration of large-cap companies in the U.S. stock market. And investors continued to explore alternative equity strategies in the third quarter, as they did through the year's first half.

Equity ETF cash flow by category (\$B)

Broad equity categories

U.S.	\$66.6
International	\$9.7
Sector	-\$1.1
Nontraditional	\$4.6

Breakdown of U.S. equity

	Value	Blend	Growth
Large-cap	\$3.1	\$42.3	\$6.5
Mid-cap	\$0.4	\$7.2	\$0.0
Small-cap	\$2.2	\$4.6	\$0.3

Note: Data based on U.S.-listed issues only, not including ETNs. Sources: Vanguard, based on data from Morningstar, Inc., as of September 30, 2023.

Spotlight on market concentration

The top 10 holdings in Vanguard Total Stock Market ETF (VTI) now occupy about 27% of its portfolio, compared with 14.2% a decade ago. Moreover, those large-cap holdings are now heavily tilted to the tech sector, which makes up 26% of VTI, up from 18%. Notwithstanding that concentration, we believe investors should resist the temptation to shift out of market-capweighted strategies. Any deviation from marketcap weighting strays from the objective of achieving fair representation of the market. In addition, beating such strategies has historically been a challenge. In eight of the last 10 years, VTI's annual performance has been in the top half of all ETFs in its category.² Lastly, navigating away from market-cap-weighted strategies may result in unintended consequences, namely higher portfolio turnover and transaction costs to maintain an equal weighting, plus higher relative volatility from the greater exposure to mid- and small-cap stocks.

Total market cap of VTI's top 10 holdings over time



Note: Data cover September 30, 2013, through September 30, 2023. Source: Vanguard.

² Source: Morningstar, Inc., from January 1, 2013, through December 31, 2022. VTI was in the top half of annual performance of those competing funds in eight of those 10 years, except 2021 and 2022. The number of funds in the comparison varied over those 10 years, from 1,559 in 2013 to 1,358 in 2022. Results will vary for other time periods. Note that the competitive performance data shown represent past performance, which is not a guarantee of future results, and that all investments are subject to risks. For the most recent performance, visit our website at www.vanguard.com/performance.

Fixed income ETFs

Taxable fixed income

Fixed income inflows totaled \$34 billion in the third guarter. Flows into investment-grade corporate credit, though, were half their second-quarter levels, as investors sought relatively attractive yields on the front end of the yield curve while keeping duration risk in check. In addition, outflows this year from inflation-protected bonds and commodities accelerated in the third quarter as investors reacted to declining inflation expectations. Flows out of long-dated U.S. Treasuries were muted, as investors appeared to be positioning their portfolios for an extended period of higher rates as the Fed winds down its nearly two-year rate-hiking campaign.

Municipal fixed income

Inflows into municipal bond ETFs continued in the third quarter at about the same level as in the second quarter. Flows into muni ETFs totaled about \$3.8 billion, with most of those new investments concentrated in total muni strategies, with holdings across the muni yield curve.

Fixed income ETF cash flow by category (\$B)

Broad fixed income categories

U.S. taxable	\$28.9
International	\$1.3
Municipal	\$3.8

Breakdown of U.S. taxable fixed income

	Intermediate-		
	Short-term	term	Long-term
Government	-\$1.7	\$3.8	\$7.9
Investment-grade	\$13.8	\$5.9	\$0.3
High-yield	-\$1.0		
Other	-\$0.1		

Notes: Data based on U.S.-listed issues only, not including ETNs. "Other" includes ETFs in Morningstar's Preferred Stock, Bank Loan, Multisector Bond, Nontraditional Bond, and Target Maturity categories.

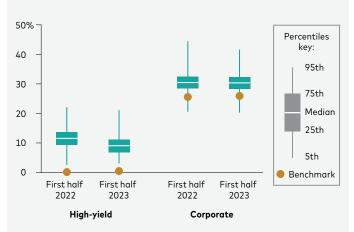
Sources: Vanguard, based on data from Morningstar, Inc., as of September 30, 2023.

Spotlight on credit exposure

Before the Fed began raising interest rates in early 2022, some investors were finding extra yield by increasing their credit allocations, notably high yield. With the yield curve generally providing more attractive yields, investors can reconsider their approach. Vanguard research shows advisors still relying on an overallocation to credit for that.3 We encourage advisors to explore options to offset high-yield exposure with Treasuries and investment-grade corporates and use duration levers to potentially enhance returns.

Advisors often favor high-yield bonds, but the magnitude varies

Advisor allocations to credit sectors



Notes: There were 599 fixed income sleeves observed in the period, with an average of six tickers per allocation sleeve. Fixed income charts include all observed portfolios in each time period. The benchmark used for the high-yield box plots is the Bloomberg U.S. Aggregate Float Adjusted Index. The benchmark used for the corporate box plots is an advisor blended benchmark of 85% Bloomberg U.S. Aggregate Float Adjusted Index and 15% Bloomberg Global Aggregate ex-USD Float Adjusted RIC Capped Index.

Sources: Vanguard, based on data from Morningstar, Inc., as of June 30, 2023.

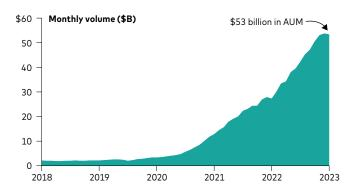
Vanguard analysis, based on 599 fixed income allocations observed in the period, with an average of six tickers per allocation sleeve, and Morningstar, Inc., as of June 30, 2023

ETF industry trends and developments

Approach nontraditional equity ETFs with caution

One active strategy that appears to resonate with investors is nontraditional equity. Such strategies reached \$53 billion in the third quarter, continuing a growth trend over the last two years. Derivative strategies are driving this growth, notably turnkey buy-write option strategies in an ETF wrapper. These strategies, borne of an environment of ultralow rates that no longer prevails, provide the potential benefit of income that buffers downside risk. Crucially, though, they don't eliminate risks so much as transfer them. Thus, a few caveats are in order.

Nontraditional equity ETF growth (\$B)



Note: Data based on U.S.-listed issues only, not including ETNs. **Sources:** Vanguard, based on data from Morningstar, Inc., from September 30, 2018, through September 30, 2023.

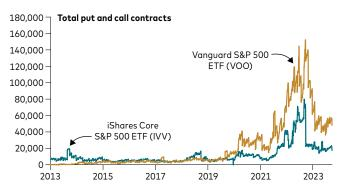
Buy-write ETFs

Buy-write ETFs that employ "covered call" strategies can generate yield and hedge against downside risk. But that comes at the cost of capped market appreciation in the event the underlying equity holding is "called" should it rise beyond its strike price. And downside risk remains should the ETF's price decline, even if that is offset by the income from call-option premiums. Also critically important is that buy-write strategies, and alternative equity ETFs in general, are less tax-efficient and tend to have higher expense ratios than conventional equity ETFs.

If your goal is income, various income-generating ETF strategies that are more tax-efficient and lower cost than many alternative equity ETFs are readily available, notably fixed income ETFs and dividend-focused ETFs. Fixed income ETFs have less downside risk than equities, less correlation with equities, and more transparency than nontraditional strategies. Dividend-focused ETFs retain all upside potential and are more tax-efficient than nontraditional ETFs. That said, option strategies such as covered calls and protective puts have merit in certain market conditions.

If your goal is downside protection, remember that a diversified allocation of lower- or negative-correlated asset classes—ample fixed income allocation to balance equity risk—is Vanguard's best thinking. Otherwise, investors keen to explore option strategies can implement those by using option chains on Vanguard ETFs such as Vanguard S&P 500 ETF (VOO) and Vanguard Total Stock Market ETF (VTI), potentially at a lower cost relative to buy-write ETFs. Options on VOO, which trade more actively than those on iShares Core S&P 500 ETF (IVV), can potentially help clients seeking downside protection or enhanced yields at lower cost than using turnkey options.

Options on VOO and IVV



Notes: Both VOO and IVV seek to track the performance of the S&P 500 Index, a benchmark that measures the investment return of large-capitalization stocks. Both ETFs have an annual expense ratio of 0.03%. We chose to compare VOO and IVV due to their similar objectives of seeking to track the S&P 500 Index and their identical low expense ratios.

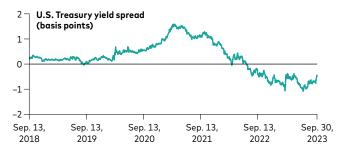
There may be other material differences between products that must be considered prior to investing.

Sources: Vanguard, based on data from Bloomberg from January 2, 2013, through September 20, 2023.

Risk of recession still hangs over the investment landscape

Although signals remain mixed, the possibility of recession still looms over the market. The market seems to be pricing in a higher chance for a soft landing, but Vanguard believes that the Fed is not yet finished raising rates, which keeps the possibility of recession in focus. Given the persistent uncertainty, investors must remain flexible, preparing for the prospect of a recession through diversification while looking carefully for opportunities of potentially reliable returns.

A persistent 10-year/2-year yield curve inversion



Note: Data reflect the difference in yield between 10-year Treasury constant maturity bonds and 2-year Treasury constant maturity bonds from September 13, 2018, through September 30, 2023.

Sources: Vanguard, based on data from the Federal Reserve.

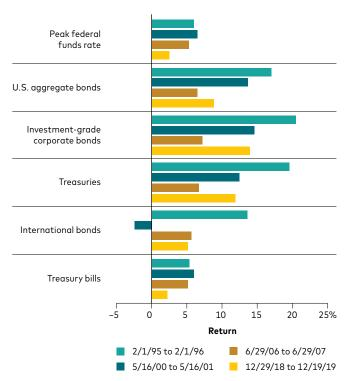
Recession outlook: On tenterhooks

On the one hand, the estimated 2.1% annualized second-quarter growth in gross domestic product (GDP) is above expectations, and job creation remains robust. On the other hand, certain economic indicators are signaling a potential recession, notably a yield curve inversion over the last year. Falling average hourly earnings, large increases in credit-card balances and delinquencies, and slowing housing prices and activity paint a more bearish picture. The yield curve inversion reached its deepest point in nearly 40 years early in the third quarter, a nadir depicted in the figure comparing the 10-year and 2-year Treasuries since September 2018.4

Calibrating fixed income allocation

For advisors concerned about recession, revisiting your allocation to Treasuries may be sensible. As mentioned, advisors retain a high allocation to high-yield credit, which is funded by underallocating Treasuries.⁵ Replacing some of that with Treasuries and investment-grade corporate bonds might provide a needed buffer in a recession. Notably, there's value across the entire curve. Short-term bonds have attractive yields when rates peak and could potentially rise in price when yields begin to fall. But being overindexed to the short end could become problematic. An allocation to long-term bonds helps maintain higher yields for when rates decline.

Historical bond performance one year after rates peaked



Notes: U.S. aggregate bonds are represented by the Bloomberg U.S. Aggregate Bond Index, investment-grade corporate bonds by the Bloomberg U.S. Corporate Bond Index, Treasuries by the ICE BofA US Treasury Index, international bonds by the Bloomberg Global Aggregate ex-USD Index, and Treasury bills by the Bloomberg 1–3 Month U.S. Treasury Bill Index. The peak federal funds rate represents the highest rate for each period shown. Past performance is no guarantee of future returns. The performance of an index is not an exact representation of any particular investment, as you cannot invest directly in an index.

Sources: Vanguard, based on data from Bloomberg.

- Federal Reserve data, from June 1, 1976, through September 30, 2023.
- Vanguard analysis, based on 599 fixed income sleeves observed in the period, with an average of six tickers per allocation sleeve, and Morningstar, Inc., as of June 30, 2023.

The value of using a block desk to find liquidity

As ETFs gain in popularity, larger trades are becoming more frequent. Once an ETF trade crosses a certain size threshold—say, over 5% of the ETF's average daily volume (ADV) or the quoted volume of the bid-ask—it's imperative that investors plan their trades carefully to help avoid excess trading costs. Understanding the true cost of an ETF goes beyond comparing expense ratios, and learning how to set up big trades is mission-critical.

A glimpse at a big ETF trade

In June 2023, our ETF Capital Markets Desk was engaged to consult on the execution of a \$256 million trade of 4.65 million shares of Vanguard Total International Stock ETF (VXUS) on behalf of a client. The trade was large-163% of the ETF's ADV—and required careful planning to avoid excessive costs to the client. In the end, the trade was executed at the ETF's ask price without affecting the market price. The key approach was in making full use of the ETF's two sources of liquidity: the secondary market where ETFs are listed and the primary market where ETFs are created and redeemed. Using the right trading strategy, and at times using our ETF Capital Markets Desk for help, ETFs can allow investors to tap into these two liquidity sources to help achieve optimal trade execution.

Anatomy of a large VXUS execution



Notes: Figure illustrates a trade involving Vanguard Total International Stock ETF during the June 23, 2023, secondary-market trading session. The ETF bid-ask spread and actual ETF trades include applicable fees associated with transacting in individual foreign markets. They also reflect fair-value valuations made by

Source: Vanguard Spread Analytics tool.

Important information

For more information about Vanguard funds or ETF Shares, contact your financial advisor to obtain a prospectus or, if available, a summary prospectus. Investment objectives, risks, charges, expenses, and other important information are contained in the prospectus; read and consider it carefully before investing.

ETF Shares are not redeemable with the issuing Fund other than in very large aggregations worth millions of dollars. Instead, investors must buy and sell ETF Shares in the secondary market and hold those shares in a brokerage account. In doing so, the investor may incur brokerage commissions and may pay more than net asset value when buying and receive less than net asset value when selling.

All investing is subject to risk, which may result in loss of principal. Be aware that fluctuations in the financial markets and other factors may cause declines in the value of your account. There is no guarantee that any particular asset allocation or mix of funds will meet your investment objectives or provide you with a given level of income. Prices of mid- and small-cap stocks often fluctuate more than those of largecompany stocks. Investments in stocks or bonds issued by non-U.S. companies are subject to risks including country/regional risk and currency risk. These risks are especially high in emerging markets.

Investments in bond funds are subject to the risk that an issuer will fail to make payments on time, and that bond prices will decline because of rising interest rates or negative perceptions of an issuer's ability to make payments. High-yield bonds generally have mediumand lower-range credit-quality ratings and are therefore subject to a higher level of credit risk than bonds with higher credit-quality ratings. Although the income from a municipal bond fund is exempt from federal tax, you may owe taxes on any capital gains realized through the fund's trading or through your own redemption of shares. For some investors, a portion of the fund's income may be subject to state and local taxes, as well as to the federal Alternative Minimum Tax. Diversification does not ensure a profit or protect against a loss. U.S. government backing of Treasury or agency securities applies only to the underlying securities and does not prevent share-price fluctuations. Unlike stocks and bonds, U.S. Treasury bills are guaranteed as to the timely payment of principal and interest.

The information contained herein does not constitute tax advice and cannot be used by any person to avoid tax penalties that may be imposed under the Internal Revenue Code. Each person should consult an independent tax advisor about his/her individual situation before investing in any fund or ETF.

The "S&P 500" is a product of S&P Dow Jones Indices LLC, a division of S&P Global, or its affiliates ("SPDJI"), and has been licensed for use by Vanguard. Standard & Poor's® and S&P® are registered trademarks of Standard & Poor's Financial Services LLC, a division of S&P Global ("S&P"); Dow Jones® is a registered trademark of Dow Jones Trademark Holdings LLC ("Dow Jones"); and these trademarks have been licensed for use by SPDJI and sublicensed for certain purposes by Vanguard. The S&P 500 ETF is not sponsored, endorsed, sold or promoted by SPDJI, Dow Jones, S&P, their respective affiliates, and none of such parties make any representation regarding the advisability of investing in such product(s) nor do they have any liability for any errors, omissions, or interruptions of the S&P 500.

© 2023 Morningstar, Inc. All Rights Reserved. The information contained herein: (1) is proprietary to Morningstar and/or its content providers; (2) may not be copied or distributed; (3) does not constitute investment advice offered by Morningstar; and (4) is not warranted to be accurate, complete or timely. Neither Morningstar nor its content providers are responsible for any damages or losses arising from any use of this information.

Past performance is no guarantee of future results.

"Bloomberg®" is a service mark of Bloomberg Finance L.P. and its affiliates, including Bloomberg Index Services Limited ("BISL"), the administrator of the index (collectively, "Bloomberg") and have been licensed for use for certain purposes by Vanguard. Bloomberg is not affiliated with Vanguard, and Bloomberg does not approve, endorse, review, or recommend the Vanguard funds. Bloomberg does not guarantee the timeliness, accurateness, or completeness of any data or information relating to the Vanguard funds.

 $\textit{CFA}^{\circledcirc}$ is a registered trademark owned by CFA Institute.



The Value of Ownership

© 2023 The Vanguard Group, Inc. All rights reserved. Vanguard Marketing Corporation, Distributor of the Funds.

ETFETB 102023

Investment Products: Not a Deposit • Not FDIC Insured • Not Guaranteed by the Bank • May Lose Value • Not Insured by Any Federal Government Agency

Important Information

VIGM, S.A. de C.V. Asesor en Inversiones Independiente ("Vanguard Mexico") registration number: 30119-001-(14831)-19/09/2018. The registration of Vanguard Mexico before the Comisión Nacional Bancaria y de Valores ("CNBV") as an Asesor en Inversiones Independiente is not a certification of Vanguard Mexico's compliance with regulation applicable to Advisory Investment Services (Servicios de Inversión Asesorados) nor a certification on the accuracy of the information provided herein. The supervision scope of the CNBV is limited to Advisory Investment Services only and not all services provided by Vanguard Mexico.

This material is solely for informational purposes and does not constitute an offer or solicitation to sell or a solicitation of an offer to buy any security, nor shall any such securities be offered or sold to any person, in any jurisdiction in which an offer, solicitation, purchase or sale would be unlawful under the securities law of that jurisdiction. Reliance upon information in this material is at the sole discretion of the recipient.

Securities information provided in this document must be reviewed together with the offering information of each of the securities which may be found on Vanguard's website: https://www.vanguardmexico.com/institutional/products/en/list/overview or www.vanguard.com

Vanguard Mexico may recommend products of The Vanguard Group Inc. and its affiliates and such affiliates and their clients may maintain positions in the securities recommended by Vanguard Mexico.

ETFs can be bought and sold only through a broker and cannot be redeemed with the issuing fund other than in very large aggregations. Investing in ETFs entails stockbroker commission and a bid-offer spread which should be considered fully before investing. The market price of ETF Shares may be more or less than net asset value.

All investments are subject to risk, including the possible loss of the money you invest. Investments in bond funds are subject to interest rate, credit, and inflation risk. Governmental backing of securities applies only to the underlying securities and does not prevent share-price fluctuations. High-yield bonds generally have medium- and lower-range credit quality ratings and are therefore subject to a higher level of credit risk than bonds with higher credit quality ratings.

There is no guarantee that any forecasts made will come to pass. Past performance is no guarantee of future results.

Prices of mid- and small-cap stocks often fluctuate more than those of large-company stocks. Funds that concentrate on a relatively narrow market sector face the risk of higher share-price volatility. Stocks of companies are subject to national and regional political and economic risks and to the risk of currency fluctuations, these risks are especially high in emerging markets. Changes in exchange rates may have an adverse effect on the value, price or income of a fund.

The information contained in this material derived from third-party sources is deemed reliable, however Vanguard Mexico and The Vanguard Group Inc. are not responsible and do not guarantee the completeness or accuracy of such information.

This document should not be considered as an investment recommendation, a recommendation can only be provided by Vanguard Mexico upon completion of the relevant profiling and legal processes.

This document is for educational purposes only and does not take into consideration your background and specific circumstances nor any other investment profiling circumstances that could be material for taking an investment decision. We recommend getting professional advice based on your individual circumstances before taking an investment decision.

These materials are intended for institutional and sophisticated investors use only and not for public distribution.

Materials are provided only for the recipient's exclusive use and shall not be distributed to any other individual or entity. Broker-dealers, advisers, and other intermediaries must determine whether their clients are eligible for investment in the products discussed herein.

The information contained herein does not constitute an offer or solicitation and may not be treated as such in any jurisdiction where such an offer or solicitation is against the law, or to anyone for whom it is unlawful to make such an offer or solicitation, or if the person making the offer or solicitation is not qualified to do so.

THESE MATERIALS ARE PROVIDED FOR THE EXCLUSIVE USE OF RECIPIENT AND CONTAIN HIGHLY CONFIDENTIAL INFORMATION, WHICH SHALL NOT BE REPRODUCED OR TRANSMITTED TO ANY THIRD PARTIES WITHOUT VANGUARD'S PRIOR WRITTEN CONSENT. THE CONTENTS OF THESE MATERIALS SHALL NOT BE UNDERSTOOD AS AN OFFER OR SOLICITATION TO BUY OR SELL SECURITIES IN BRAZIL AND VANGUARD IS NOT MAKING ANY REPRESENTATION WITH RESPECT TO THE ELIGIBILITY OF ANY RECIPIENT OF THESE MATERIALS TO ACQUIRE THE INTERESTS IN THE SECURITIES DESCRIBED HEREIN UNDER THE LAWS OF BRAZIL. SUCH SECURITIES HAVE NOT BEEN REGISTERED IN BRAZIL AND NONE OF THE INTERESTS IN SUCH SECURITIES MAY BE OFFERED, SOLD, OR DELIVERED, DIRECTLY OR INDIRECTLY, IN BRAZIL OR TO ANY RESIDENT OF BRAZIL EXCEPT PURSUANT TO THE APPLICABLE LAWS AND REGULATIONS OF BRAZIL.

THIS MESSAGE WAS SENT BY VANGUARD SPECIFICALLY TO ITS RECIPIENT AND CONTAINS HIGHLY CONFIDENTIAL INFORMATION, WHICH SHALL NOT BE REPRODUCED OR TRANSMITTED TO ANY THIRD PARTIES WITHOUT VANGUARD'S PRIOR AND WRITTEN CONSENT. THE CONTENTS OF THIS MESSAGE SHALL NOT BE UNDERSTOOD AS AN OFFER OR SOLICITATION TO BUY OR SELL SECURITIES IN BRAZIL.

This document is provided at the request of and for the exclusive use of the recipient and does not constitute, and is not intended to constitute, a public offer in the Republic of Colombia, or an unlawful promotion of financial/capital market products. The offer of the financial products described herein is addressed to fewer than one hundred specifically identified investors. The financial products described herein may not be promoted or marketed in Colombia or to Colombian residents, unless such promotion and marketing is made in compliance with Decree 2555/2010 and other applicable rules and regulations related to the promotion of foreign financial/capital market products in Colombia.

The financial products described herein are not and will not be registered before the Colombian National Registry of Securities and Issuers (Registro Nacional de Valores y Emisores - RNVE) maintained by the Colombian Financial Superintendency, or before the Colombian Stock Exchange. Accordingly, the distribution of any documentation in regard to the financial products described here in will not constitute a public offering of securities in Colombia.

The financial products described herein may not be offered, sold or negotiated in Colombia, except under circumstances which do not constitute a public offering of securities under applicable Colombian securities laws and regulations; provided that, any authorized person of a firm authorized to offer foreign securities in Colombia must abide by the terms of Decree 2555/2010 to offer such products privately to its Colombian clients.

The distribution of this material and the offering of securities may be restricted in certain jurisdictions. The information contained in this material is for general guidance only, and it is the responsibility of any person or persons in possession of this material and wishing to make application for securities to inform themselves of, and to observe, all applicable laws and regulations of any relevant jurisdiction. Prospective applicants for securities should inform themselves of any applicable legal requirements, exchange control regulations and applicable taxes in the countries of their respective citizenship, residence or domicile.

This offer conforms to General Rule No. 336 of the Chilean Financial Market Commission (Comisión para el Mercado Financiero). The offer deals with securities not registered under Securities Market Law, nor in the Securities Registry nor in the Foreign Securities Registry of the Chilean Financial Market Commission, and therefore such securities are not subject to its oversight. Since such securities are not registered in Chile, the issuer is not obligated to provide public information in Chile regarding the securities. The securities shall not be subject to public offering unless they are duly registered in the corresponding Securities Registry in Chile. The issuer of the securities is not registered in the Registries maintained by the Chilean Financial Market Commission, therefore it is not subject to the supervision of the Chilean Financial Market Commission or the obligations of continuous information.

Esta oferta se acoge a la norma de carácter general No. 336 de la Comisión para el Mercado Financiero. La oferta versa sobre valores no inscritos bajo la Ley de Mercado de Valores en el Registro de Valores o en el Registro de Valores extranjeros que lleva la Comisión para el Mercado Financiero, por lo que tales valores no están sujetos a la fiscalización de ésta. Por tratarse de valores no inscritos, no existe la obligación por parte del emisor de entregar en Chile información pública respecto de esos valores. Los valores no podrán ser objeto de oferta pública mientras no sean inscritos en el Registro de Valores correspondiente. El emisor de los valores no se encuentra inscrito en los Registros que mantiene la Comisión para el Mercado Financiero, por lo que no se encuentra sometido a la fiscalización de la Comisión para el Mercado financiero ni a las obligaciones de información continua.

The securities described herein have not been registered under the Peruvian Securities Market Law (Decreto Supremo No 093-2002-EF) or before the Superintendencia del Mercado de Valores (the "SMV"). There will be no public offering of the securities in Peru and the securities may only be offered or sold to institutional investors (as defined in Appendix I of the Institutional Investors Market Regulation) in Peru by means of a private placement. The securities offered and sold in Peru may not be sold or transferred to any person other than an institutional investor unless such securities have been registered with the Registro Público del Mercado de Valores kept by the SMV. The SMV has not reviewed the information provided to the investor. This material is for the exclusive use of institutional investors in Peru and is not for public distribution.

The financial products described herein may be offered or sold in Bermuda only in compliance with the provisions of the Investment Business Act 2003 of Bermuda. Additionally, non-Bermudian persons may not carry on or engage in any trade or business in Bermuda unless such persons are authorized to do so under applicable Bermuda legislation. Engaging in the activity of offering or marketing the financial products described herein in Bermuda to persons in Bermuda may be deemed to be carrying on business in Bermuda.

Vanguard Mexico does not intend, and is not licensed or registered, to conduct business in, from or within the Cayman Islands, and the interests in the financial products described herein shall not be offered to members of the public in the Cayman Islands.

The financial products described herein have not been and will not be registered with the Securities Commission of The Bahamas. The financial products described herein are offered to persons who are non-resident or otherwise deemed non-resident for Bahamian Exchange Control purposes. The financial products described herein are not intended for persons (natural persons or legal entities) for which an offer or purchase would contravene the laws of their state (on account of nationality or domicile/registered office of the person concerned or for other reasons). Further, the offer constitutes an exempt distribution for the purposes of the Securities Industry Act, 2011 and the Securities Industry Regulations, 2012 of the Commonwealth of The Bahamas.

This document is not, and is not intended as, a public offer or advertisement of, or solicitation in respect of, securities, investments, or other investment business in the British Virgin Islands ("BVI"), and is not an offer to sell, or a solicitation or invitation to make offers to purchase or subscribe for, any securities, other investments, or services constituting investment business in BVI. Neither the securities mentioned in this document nor any prospectus or other document relating to them have been or are intended to be registered or filed with the Financial Services Commission of BVI or any department thereof

This document is not intended to be distributed to individuals that are members of the public in the BVI or otherwise to individuals in the BVI. The funds are only available to, and any invitation or offer to subscribe, purchase, or otherwise acquire such funds will be made only to, persons outside the BVI, with the exception of persons resident in the BVI solely by virtue of being a company incorporated in the BVI or persons who are not considered to be "members of the public" under the Securities and Investment Business Act, 2010 ("SIBA").

Any person who receives this document in the BVI (other than a person who is not considered a member of the public in the BVI for purposes of SIBA, or a person resident in the BVI solely by virtue of being a company incorporated in the BVI and this document is received at its registered office in the BVI) should not act or rely on this document or any of its contents.

Vanguard represents and agrees that it has not offered or sold, and will not offer or sell, any ETFs or Mutual Funds to the public in Uruguay, except in circumstances which do not constitute a public offering or distribution under Uruguayan laws and regulations. Neither Vanguard ETFs or Mutual Funds nor issuer are or will be registered with the Superintendency of Financial Services of the Central Bank of Uruguay to be publicly offered in Uruguay.

The sale of the VTI, VOO, and VXUS, qualifies as a private placement pursuant to section 2 of Uruguayan law 18.627. Vanguard represents and agrees that it has not offered or sold, and will not offer or sell, any VTI, VOO, and VXUS to the public in Uruguay, except in circumstances which do not constitute a public offering or distribution under Uruguayan laws and regulations. Neither the VTI, VOO, and VXUS, nor issuer are or will be registered with the Superintendency of Financial Services of the Central Bank of Uruguay to be publicly offered in Uruguay."

The VTI, VOO, and VXUS correspond to investment funds that are not investment funds regulated by Uruguayan law 16,774 dated 27 September 1996, as amended.

Bloomberg® and Bloomberg Indexes mentioned herein are service marks of Bloomberg Finance LP and its affiliates, including Bloomberg Index Services Limited ("BISL"), the administrator of the index (collectively, "Bloomberg") and have been licensed for use for certain purposes by Vanguard. Bloomberg is not affiliated with Vanguard and Bloomberg does not approve, endorse, review, or recommend the Financial Products included in this document. Bloomberg does not guarantee the timeliness, accurateness or completeness of any data or information related to the Financial Products included in this document.

Data provided by Morningstar is property of Morningstar and Morningstar's data providers and it should therefore not be copied or distributed. Morningstar and its data providers are not responsible for any certification or representation with respect to data validity, certainty, or accuracy and are therefore not responsible for any losses derived from the use of such information.v

Vanguard Mexico is not responsible for and does not prepare, edit, or endorse the content, advertising, products, or other materials on or available from any website owned or operated by a third party that may be linked to this email/document via hyperlink. The fact that Vanguard Mexico has provided a link to a third party's website does not constitute an implicit or explicit endorsement, authorization, sponsorship, or affiliation by Vanguard with respect to such website, its content, its owners, providers, or services. You shall use any such third-party content at your own risk and Vanguard Mexico is not liable for any loss or damage that you may suffer by using third party websites or any content, advertising, products, or other materials in connection therewith.

This document is not intended to provide tax advice or make and exhaustive analysis of the tax regime of the securities described herein. We strongly recommend seeking professional tax advice from a tax specialist.

Vanguard

© 2023 The Vanguard Group, Inc. All rights